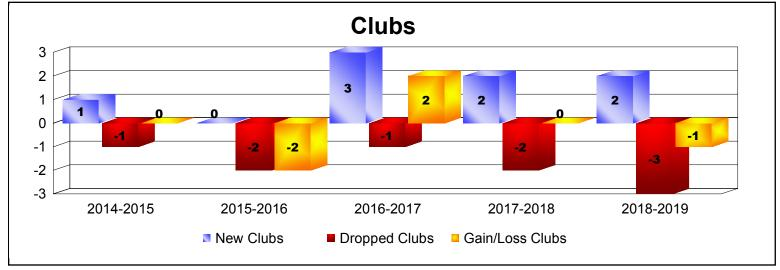
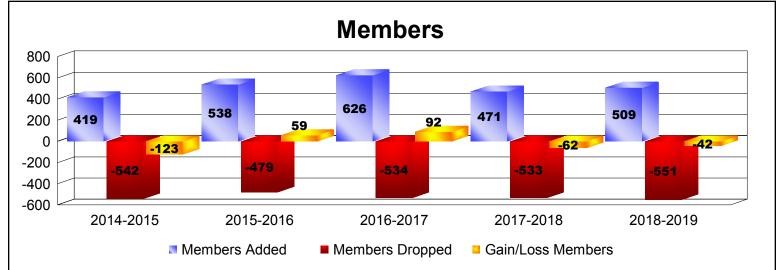
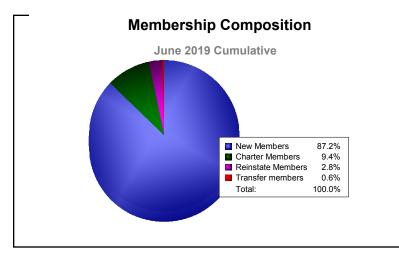
District 354 F

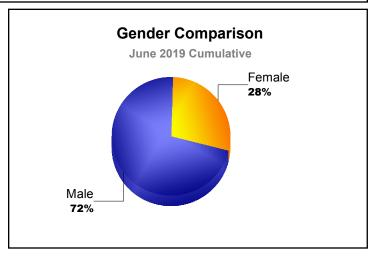
As of June 2019 Cumulative

Year	New Clubs	Dropped Clubs	Gain/ Loss Clubs	New Members	Charter Members	Reinstate Members	Transfer Members	Total Member Added	Total Members Dropped	Gain/ Loss Members
2014-2015	1	-1	0	360	34	19	6	419	-542	-123
2015-2016	0	-2	-2	499	8	18	13	538	-479	59
2016-2017	3	-1	2	531	75	14	6	626	-534	92
2017-2018	2	-2	0	368	57	38	8	471	-533	-62
2018-2019	2	-3	-1	444	48	14	3	509	-551	-42
Average	2	-2	0	440	44	21	7	513	-528	-15









MBR0065 Page 1 of 1 10/3/2019 3:09:15PM